

C-9404 Conventional Sounder

Features

- ♦ Providing 2 tones.
- ♦ Standard: EN 54-3.

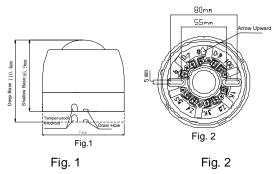
Description

C-9404 Conventional Sounder is an audible alarm device used to warn people in field when fire occurs. It can give audible alarm signal when applied to external 24VDC power (D1 connected with positive and D2 with negative).

A 25.5mm high shallow base and a 40mm high deep base are available. Unless otherwise stated, all descriptions in this manual take the shallow base as example.

Connection & Cabling

Terminals on the base are shown in Fig. 2.



G(10), D1(9), D2(7): Connecting with 24VDC power, polarity-sensitive. G connects with positive output, D1 with positive input and D2 with negative.

Recommended Wiring

 1.5mm^2 or above fire cable for 24VDC power line, subject to local codes.

Installation

♦ When surface mounted, the sounder should be placed 0.2m from the ceiling for normal space height. When the conduit is embedded, the base can be mounted on the back box. When the conduit is surface mounted, the deep base should be adopted. Knock the knockout hole, and connect the conduit with it. The mounting hole spacing and mounting direction are shown in Fig. 2. Mounting method is shown in Fig. 3a and Fig. 4. The conduit must be embedded when the shallow base is used, as shown in Fig. 3b.

 \diamond The base and the sounder are twisted together. When mounting, remove the sounder, thread cables through the cable entry in the base and connect with corresponding terminals, then twist the sounder onto the base.



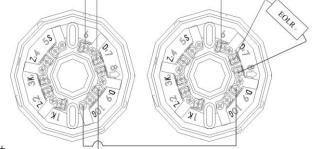
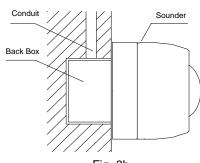


Fig. 3a





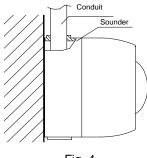


Fig. 4

♦ If the sounder is required to be tamper-proof, knock down the arch knockout as shown in Fig. 1 and fix it with ST2.9×6.5 self- tapping screws (in this case, it can only be removed by a cross screwdriver).

Application

Tone can set through pins inserted on the main circuit board.

Tone Type

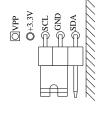
	Description
01	2800Hz 0.34s off/0.4s on
02	2400Hz -2900Hz @3Hz

 \diamond Tone 1: Jumper should be inserted in two pins on the edge of board as shown in Fig. 5.





 \diamond Tone: Jumper should be inserted in two pins on the other side shown in Fig. 6.





Limited Warranty

GST warrants that the product will be free of charge for repairing or replacing from defects in design, materials and workmanship during the warranty period. This warranty shall not apply to any product that is found to have been improperly installed or used in any way not in accordance with the instructions supplied with the product. Anybody, including the agents, distributors or employees, is not in the position to amend the contents of this warranty. Please contact your local distributor for products not covered by this warranty.

This product is not approved to EN54-23 (Beacon Functionality) and must not be used as a visual alarm device or to provide a primary warning notification of fire.

WEEE Information



2012/19/EU (WEEE directive): Products marked with this symbol cannot be disposed of as unsorted municipal waste in the European Union. For proper recycling, return this product to your

local supplier upon the purchase of equivalent new equipment, or dispose of it at designated collection points.

Specification

Operating Voltage	Power: 24V (20V~28V)		
Operating Current	Start current ≤35mA		
Power Consumption	0.84W		
Indoor Application	Туре А		
Sound Level	Tone 1: Minimum sound level		
	95db (1 meter in front)		
	Tone 2: Minimum sound level		
	95db (1 meter in front)		
Ingress Protection	IP33C		
Rating			
Operating Temperature	-10℃ ~ +50℃		
Relative Humidity	≤95%, non condensing		
Material of	ABS, red		
Enclosure and Color			
Dimension	¢110mm×110.4mm (deep base)		
(D×H)	φ110mm×95.9mm(shallow base)		
Mounting Hole Spacing	55mm ~ 80mm		
Weight	About 355g (deep base) About		
	327.2g (shallow base)		

Sound Level Data (EN54-3 approved)

Tone 2800Hz 0.34s off/0.4s on. Alarm Volume

Maximum Volume dB(A)				
	Horizontal Plane		Vertic	al Plane
Angle	Min20V	Min28V	Min20V	Min28V
15°	74.4	74.3	75.7	70.1
45°	87.8	88.3	88	87.7
75°	95.5	95.2	94.7	94.8
105°	95.8	95.6	97.7	97.1
135°	89.2	89.9	90.4	90.2
165°	83.3	83.7	79.9	80.1

Tone 2400Hz-2900Hz @ 3Hz. Alarm volume

Maximum Volume dB(A)				
	Horizontal Plane		Vertica	al Plane
Angle	Min20V	Min28V	Min20V	Min28V
15°	83.5	86.5	82.2	85.2
45°	87.3	89.6	86.4	89.9
75°	94	96.7	93.6	96
105°	94.2	96.6	94.2	97
135°	87.3	90.6	88.2	91.2
165°	92	95.1	82.9	85.5

Accessories and Tools

Model	Name	Remarks
C-94DB	Deep Base	Order separately

This Data Sheet is subject to change without notice. Please contact GST for more information or questions.

Gulf Security Technology Co., Ltd.

No. 80, Changjiang East Road, QETDZ, Qinhuangdao, Hebei, P. R. China 066004