

DI-9301E Digital Single Input and Output Module





Description

DI-9301E Digital Single Input and Output Module provides dry contact output (normally open and/or normally closed) following command from fire alarm control panel, also possible receives switch signal (dry contact) from field equipment and transmits to FACP. The input and output can be programmed to monitor and control the same or different equipment.

Features and Benefits

- Input port monitored with 4.7KΩ EOLR
- Normally open or normally closed contact input signal acceptable
- Input port co-operates with output or works individually
- Electronically addressed. Addresses can be modified in field
- Built-in microprocessor and AD sampling technology
- Rail mount or surface mount

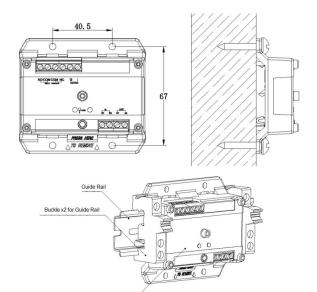
Certificates and Compliance

Standards: EN 54-18:2005Certifications: LPCB CE

WEEE & RoHS Compliant

Installation

The installation points of the module are shown below, Wall-mount and Rail-mount. DIN-35mm rail is applicable.



Terminals and Recommended Cabling

(Z1, Z2) IN & OUT: Loop (SLC) connection, In & Out, non-polarized

I, G: Contact input, non-polarized

Recommended Cabling: Minimum 1.0mm², Maximum 2.0mm² twisted pair cable, and subject to local codes

IMPORTANT: This publication is a generic version in which product information is shown for informational purposes only and does not constitute a specific commitment or guarantee. We are constantly pursuing the improvement of product technology to improve product performance, for which we reserve the right to adjust the configuration and technical information of the related products without notice. In addition, the description of system performance in this publication applies only to the usual situation. As a result, there may be a variety of unpredictable special circumstances in the real world, so the realization of the relevant product performance will depend on the professional investigation and analysis and the design plan. Please contact us and we will be happy to provide you with professional advice.



Application

The module is electronically programmable. Set the address and input parameter by handheld programmer P-9910B. Press Fn and then number 3, The input can be N/O (default), N/C or self-confirm.

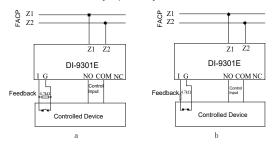
Parameters Setting	Input	Output
1	Self-Confirm	NO checking
2	Normally-closed	NO checking
3	Normally-open	NO checking
11	Self-Confirm	Checking
12	Normally-closed	Checking
Others(Default)	Normally-open	Checking

The module address quantity also can be set by handheld programmer. The input and output will take individual addresses when taking continuous 2 addresses. The input port takes the 1st address, and the output port takes the 2nd. The input and output will take the same address under single address mode. Press Fn and then number 4, the number of address points can

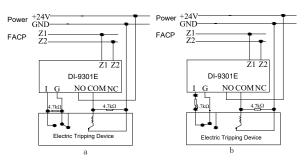
Parameters (Function-4)	Address QTY
2	2
Other numbers (Default)	1

The operation can be done either through the clips-link to the terminals (Z1&Z2), or through the earphone-link to the 3.5mm code-jack.

Below figures shows Connection of the module to field devices with normally open dry contact



Below figure shows connection of the module to devices controlled by 24V



Technical Specification

Operating Voltage	Loop 24VDC (16VDC - 28VDC) Power Limited	
Standby Current	≤ 0.26 mA	
Action Current	Loop ≤ 0.7mA	
Output Capacity	2A @ 30 VDC, Normally-open/Closed	
Programming	Electronically addressing	
Address Range	1 address, from 1 to 242 2 addresses, from 1 to 241	
Indicator	Input LED: Red. It lights in receiving feedbacks, lights 0.5s on, 0.5s off in input faults, and flashes in other states. Output LED: Red. It lights in relay action, 0.5s on and 0.5s off as there is output fault. It turns off in other states.	
Ingress Protection Rating	IP30	
Operating Temperature	-10°C ~ +55°C	
Relative Humidity	≤ 95%, Non Condensing	
Material and Color of Enclosure	ABS, white (RAL9016)	
Dimension (L×W×H)	85.3mm×78mm×33mm	
Weight	About 66.5g	

Order Information and Compatible Products

Part No.	DI-9301E
Device Name	Digital Single Input and Output Module
Product No.	10105507
Compatible Products	GST200N series Intelligent Fire Panel GST-IFPx series Intelligent Fire Panel

Accessories and Tools

Device name:

Part No.: P-9910B

Product No.: 10104894

Part No.: GST-MBX22 Device name: Module Box Product No.: 30208656

Part No.: GST-MBX29 Device name: Module Box Product No.: 30208657

Part No.: D-93CT2 Device name: Din-rail Module Transparent

Cover 2U

Handheld Programmer

20103183 Product No.:

IMPORTANT: This publication is a generic version in which product information is shown for informational purposes only and does not constitute a specific commitment or quarantee. We are constantly pursuing the improvemen of product technology to improve product performance, for which we reserve the right to adjust the configuration and technical information of the related products without notice. In addition, the description of system performance in this publication applies only to the usual situation. As a result, there may be a variety of unpredictable special circumstances in the real world, so the realization of the relevant product performance will depend on the professional investigation and analysis and the design plan. Please contact us and we will be happy to provide you with professional advice. DS10105507